belle epoque.cal 1014

Model Code F2240

date of issue 03-03-15 revision 00 revision of 24-02-21 (the present replaces any previous versions)

Designer: centro studi interno

Structure: pinewood, multilayer and plywood covered with polyurethane

foam.

Spring system: elastic webbing.

Seat Padding: feather mix seat cushions with polyurethane foam

support.

Back Padding: in ecological polyurethane foam.

Arm Interior: in ecological polyurethane foam.

Removability: not available. Movable seat cushions.

Standard feet: the model is lifted 16 cm off the floor. PM928 standard feet in shiny metal with golden finish, also available in gun-barrel grey. "Foot" versions feature coal black colored beech-wood PL925 standard front feet and PL926 rear feet, h. 16 cm.

Please note: the "capitonnè" working process that characterizes the Belle Epoque cannot be realized with the following articles: Orion, Emotion, Antares, Nature, Mammut, Manhattan, Pepper, Rush (all variations), Magù Jet, Dorado, Baby, Cuore, Elevation, Bonus, Dandy and Metal.

With the reservation of carrying for production purposes and without advanced notices modifications on the materials, coverings and dimensions of the product as indicated in the relevant specification. The given dimensions and volume are of indicative value being subject to the





Density of seat and back			
Markets	Seat	Back	
1	35 Medium	35	
D - NL - CH			
USA - California			
GB	35 fire retardant	35 fire retardant	
Others	35 Medium	35	

Note: when no values/contents are specified in the chart, please refer to 'Others' field/area.

Coverings

suggested	not suggested	not possible
		✓
✓		
✓		
✓		
		✓
		✓
		✓
		✓
		✓
	✓ ✓	<i>y</i>

Please note: for not removable models, only one colour fabric covers are available.

Multicovering / Components / Optional vers.

Feet







PM928 Ottoman

PL925





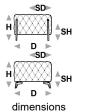
production process tolerances.

^{*} fabrics and microfibers are not available for the U.K. market

belle epoque. cal 1014



L Length - H Height - D Depth - SH Seat Height - SD Seat Depth Dimensions refer to maximum sizes of the version with closed mechanism (where available).

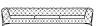












Description



L 206 H67 D96 SH42 SD60

L 236 H67 D96 SH42 SD60 300


L 251 H67 D96 SH42 SD60 3 seater maxi

L 310 H67 D96 SH42 SD60 F82









L 146 H67 **D**96 **SH**42 **SD**60 foot maxi chair

L 206 H67 D96 SH42 SD60 foot 2 1/2 seater L 236 H67 D96 SH42 SD60 foot 3 seater

L 251 H67 D96 SH42 SD60 foot 3 seater

L 310 H67 D96 SH42 SD60 foot 3 seater xl



